Borders NHS Board



<u>HEALTHCARE ASSOCIATED INFECTION – PREVENTION AND CONTROL REPORT JUNE 2016</u>

Aim

The purpose of this paper is to update Board members of the current status of Healthcare Associated Infections (HAI) and infection control measures in NHS Borders.

Background

The NHS Scotland HAI Action Plan 2008 requires an HAI report to be presented to the Board on a two monthly basis.

Summary

This report provides an overview for Borders NHS Board of infection prevention and control with particular reference to the incidence of Healthcare Associated Infections (HAI) against Scottish Government HEAT targets, together with results from cleanliness monitoring and hand hygiene audit results.

Recommendation

The Board is asked to **note** this report.

Policy/Strategy Implications	This report is in line with the NHS Scotland HAI Action Plan.											
Consultation	There is no requirement to consult as this is a bi-monthly update report as required by SGHD.											
Consultation with Professional Committees	This is a regular bi-monthly update as required by SGHD. As with all Board papers, this update will be shared with the Area Clinical Forum for information.											
Risk Assessment	This is a bi-monthly update report with all risks highlighted within the paper.											
Compliance with Board Policy requirements on Equality and Diversity	This is an update paper so a full impact assessment is not required.											
Resource/Staffing Implications	This assessment has not identified any resource/staffing implications											

Approved by

Name	Designation	Name	Designation
Evelyn Rodger	Director of Nursing, Midwifery and Acute Services		

Author(s)

Name	Designation	Name	Designation
Sam Whiting	Infection Control	Caroline Young	Infection Control
	Manager	_	Administrator

Healthcare Associated Infection Reporting Template (HAIRT)

Section 1- Board Wide Issues

This section of the HAIRT covers Board wide infection prevention and control activity and actions. For reports on individual hospitals, please refer to the 'Healthcare Associated Infection Report Cards' in Section 2.

A report card summarising Board wide statistics can be found at the end of section 1

Key Healthcare Associated Infection Headlines for April 2016

- NHS Borders had 8 Staphylococcus aureus Bacteraemias (SAB) between April and June 2016, and is off trajectory to achieve the SAB HEAT rate of 24.0 cases or less per 100,000 acute occupied bed days (AOBD) by March 2017. To achieve the HEAT target NHS Borders should have no more than 19 cases per year which equates to less than 2 per month.
- NHS Borders had 2 Clostridium difficile infection (CDI) cases between April and June 2016, and is on trajectory to achieve the CDI HEAT target rate of 32.0 cases or less per 100,000 total occupied bed days (TOBD) for patients aged 15 and over, by March 2017. To achieve the HEAT target NHS Borders should have no more than 33 cases per year which equates to less than 3 per month.

Staphylococcus aureus Bacteraemia (SAB)

See Appendix A for definition.

Between April and June 2016, there were 8 SAB cases. Figure 1 shows these SABs by location. SAB cases previously classified as "Healthcare Acquired Infection" are now classified as "Hospital Acquired Infection".

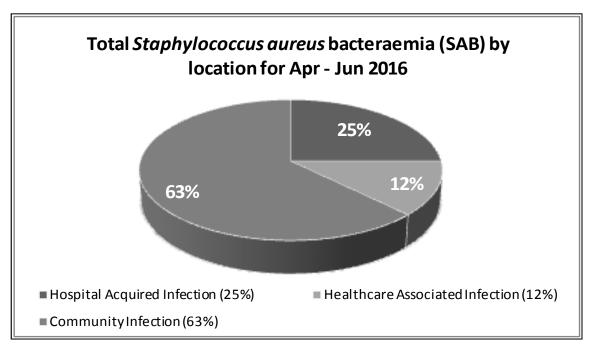


Figure 1: NHS Borders total Staphylococcus aureus bacteraemia (SAB) location April – June 2016

Figure 2, shows a Statistical Process Control (SPC) chart showing the number of days between each SAB case. The reason for displaying the data in this type of chart is due to SAB cases being rare events with low numbers each month.

Traditional charts which show the number of cases per month can make it more difficult to spot either improvement or deterioration. These charts highlight any statistically significant events which are not part of the natural variation within our health system. There have been no statistically significant events since the last Board update.

In interpreting Figure 2, it is important to remember that as this graph plots the number of days between infections, we are trying to achieve performance above the green average line.

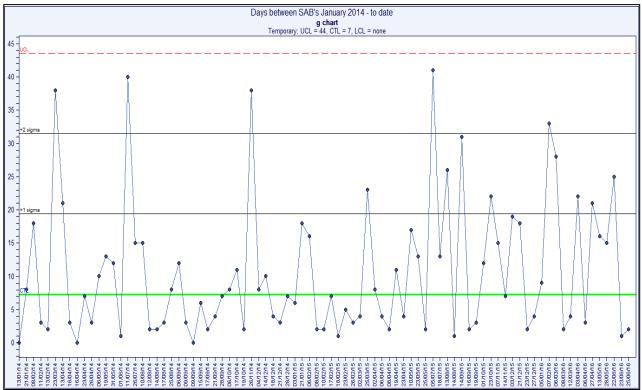


Figure 2: NHS Borders days between SAB cases (January 2014 – June 2016)

Since April 2016 there have been no Meticillin-resistant *Staphylococcus aureus* (MRSA) case. All cases were Meticillin-sensitive *Staphylococcus aureus* (MSSA).

Every SAB case is subject to a rigorous review which includes a feedback process to the clinicians caring for the patient. Any learning is translated into specific actions which are added to the Infection Control Work Plan with progress critically reviewed by the Infection Control Committee.

Clostridium difficile infections (CDI)

See Appendix A for definition.

Figure 3, shows a Statistical Process Control (SPC) chart showing the number of days between each CDI case. As with SAB cases, the reason for displaying the data in this type of chart are due to CDI cases being rare events with low numbers each month.

The graph shows that there have been no statistically significant events since the last Board update.

Since April 2016 there have been 2 cases of Clostridium difficile infection (CDI).

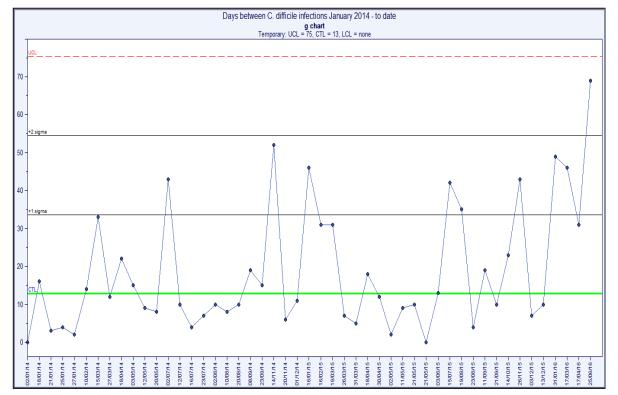


Figure 3: NHS Borders, days between CDI cases against indicative HEAT target (January 2014 – June 2016)

As with SAB cases, every *Clostridium difficile* infection (CDI) case is subject to a rigorous review which includes a feedback process to the clinicians caring for the patient. Any learning is translated into specific actions which are added to the Infection Control Work Plan.

To date, there has been no evidence of cross transmission of *Clostridium difficile* infection (CDI) in NHS Borders.

Hand Hygiene

For supplementary information see Appendix A

The hand hygiene data tables contained within the NHS Borders Report Card (Section 2 p.12) are generated from wards conducting self-audits.

Hand hygiene continues to be monitored by each clinical area. The Infection Prevention and Control Team follow up with any area which either fail to submit audit results or which fall below 90% for two consecutive months. This information is reported in the Infection Control monthly report which is distributed to management, governance groups and Senior Charge Nurses.

Cleaning and the Healthcare Environment

For supplementary information see Appendix A

The data presented within the NHS Borders Report Card (Section 2 p.12) is an average figure across the sites using the national cleaning and estates monitoring tool that was implemented in April 2012.

2016/17 Infection Control Workplan

As at 14th July 2016, all actions due for completion in the 2016/17 Workplan were completed.

Norovirus

Health Protection Scotland (HPS) declared the start of Norovirus season in Scotland on the 20th November 2015.

Since the last Board update paper, two wards (Ward 4 and Ward 12) were affected with diarrhoea and vomiting and were each closed for 8 days.

Key messages about Norovirus have been circulated to staff to support compliance with correct practices to reduce the impact of Norovirus.

<u>Infection Control Related Incidents</u>

A recent adverse event relating to *Pseudomonas* has been reported to the Clinical Governance Committee.

NHS Borders Surgical Site Infection (SSI) Surveillance

NHS Borders participates in a national infection surveillance programme relating to specific surgical procedures. This is coordinated by Health Protection Scotland and uses national definitions and methodology which enable comparison with overall NHS Scotland infection rates.

As Figures 4 and 6 show, since January 2016, there have been three Hip and one Colorectal SSI cases. Figure 5 shows the surgical site infections relating to Caesarean Section.

As previously reported, NHS Borders SSI rate is not, and has never been, a statistical outlier from the rest of Scotland.

The last knee Surgical Site Infection meeting HPS definitions was in August 2014.

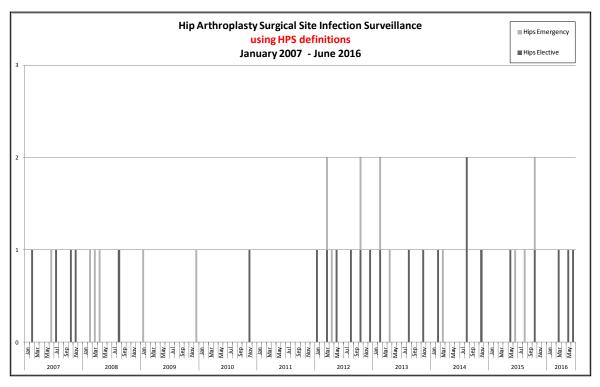


Figure 4: SSI for Hip Arthroplasty April 2012 – June 2016

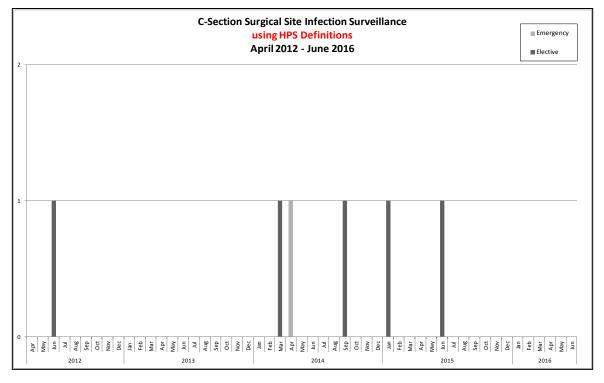


Figure 5: SSI for C-Sections April 2012 – June 2016

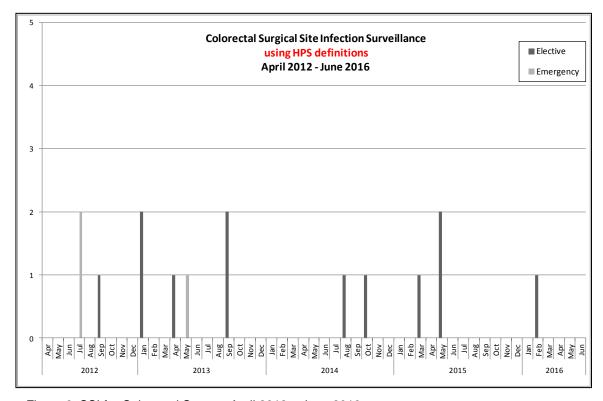


Figure 6: SSI for Colorectal Surgery April 2012 – June 2016

Monitoring that Systems and Processes are Operating as Intended

A programme of Infection Control spot checks is maintained to confirm that systems and processes are operating as intended. Detailed monthly reports of compliance by location are circulated to all Senior Charge Nurses, operational managers and senior managers as well as non-executive Directors.

The Infection Prevention and Control Team also undertake a programme of audits to monitor compliance with infection control policy.

Between April and June 2016, 11 areas were audited. Immediate verbal feedback is given to each area at the time of the audit. An Action Plan is sent to the Senior Charge Nurse of each ward who is required to return the completed plan within 28 days.

The timescale for follow-up infection control audits has previously been based on the total (average) audit score achieved in the initial audit. This focus on the overall audit score could lead to false assurance and failure to address significant areas of non-compliance within specific sections of audit. To address this, all infection control audits are now conducted as follows:

- 1) Every prioritised area is subject to one full audit per year
- 2) A follow-up audit of all non-compliant issues is conducted within 3 months of the initial full audit. Any remaining issues that have not been addressed are escalated to the Infection Control Manager (ICM).

Table 1 below shows the audit results and updates by location.

A key recurring theme of non-compliance in recent audits was poor knowledge on the use of the Actichlor Plus cleaning solution. This cleaning product is used for managing blood and body fluids. Actichlor Plus requires two different dilution levels and 3 different contact times depending on what is being cleaned. Actichlor Plus is in the process of being replaced with an alternative cleaning product (Fuse) following staff training. The new product will support improved staff compliance as it requires one dilution level and one contact time regardless of what is being cleaned.

Ward	Date of Audit	Score	No. Of	Action Plan	Follow-Up Audit Date	Outstanding Issues	Further Action
Emergency Department	01-Apr-16	100%	0	-	-	-	-
ASDU	01-Apr-16	93%	4	Received	07-Jul-16	2	Both outstanding issues relate to required refurbishment work. To minimise disruption, work is planned to coincide with timescales for theatre refurbishments later this year. Quotes for works and the capital plan are ready for final review. The associated risks are being placed on the risk register until works and replacments are complete.
Melburn Lodge	12-Apr-16	85%	12	Received	12-Jul-16	9	Outstanding issues escalated to Infection Control Manager (12/07/16).
ITU	21-Apr-16	96%	2	Received	Due by 21-Jul-16		
Ward 7	25-Apr-16	94%	5	Received	Due by 25-Jul-16		
Renal	29-Apr-16	97%	3	Received	Due by 29-Jul-16		
DPU	27-May-16	97%	2	Received	Due by 27-Aug-16		
Lindean	31-May-16	88%	9	Outstanding (due 28/06/16)	Due by 31-Aug-16		
Ward 4	27-Jun-16	96%	3	Due 25/07/2016	Due by 17-Sep-16		
Endoscopy	02-Jun-16	94%	4	Due 30/06/2016	Due by 21-Sep-16		
East Brigg	30-Jun-16	77%	23	Due 30/06/2016	Due by 30-Sep-16		

Table 1: Summary of infection control audits and follow-up outcomes

Antimicrobial Stewardship

NHS Borders supported the European Antibiotic Awareness Day in 2015 by promoting the UK Antibiotic Guardian campaign.

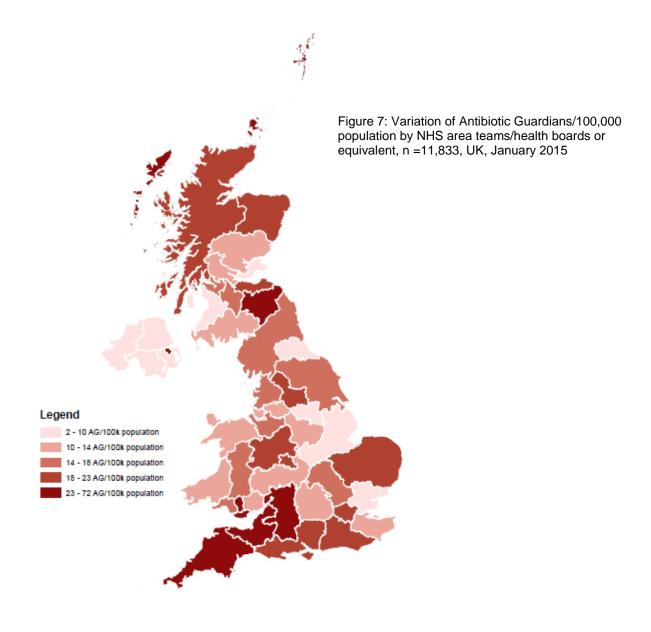
Members of public and staff were encouraged to become antibiotic guardians by registering online (http://antibioticguardian.com) and committing to a specific action relating to antimicrobial stewardship.

Public Health England subsequently published an antimicrobial utilisation and resistance report, which included a heat map showing variation in the uptake of antibiotic guardians by region.

Figure 7 shows that Borders had the highest uptake of Antibiotic Guardians of any mainland Scottish Board.

NHS Borders Antimicrobial Management Team have reviewed the Work Plan for 2016/17 and this is being submitted to the next meeting of the Area Drug and Therapeutics Committee.

NHS borders has a Microsite (http://intranet/microsites/index.asp?siteid=434&uid=7) which includes details on antimicrobial usage and resistance. Regular secondary and primary update reports are also produced and circulated to clinicians.



Healthcare Associated Infection Reporting Template (HAIRT)

Section 2 - Healthcare Associated Infection Report Cards

The following section is a series of 'Report Cards' that provide information, for each acute hospital and key community hospitals in the Board, on the number of cases of *Staphylococcus aureus* blood stream infections (also broken down into MSSA and MRSA) and *Clostridium difficile* infections, as well as hand hygiene and cleaning compliance. In addition, there is a single report card which covers all community hospitals [which do not have individual cards], and a report which covers infections identified as having been contracted from out with hospital. The information in the report cards is provisional local data, and may differ from the national surveillance reports carried out by Health Protection Scotland and Health Facilities Scotland. The national reports are official statistics which undergo rigorous validation, which means final national figures may differ from those reported here. However, these reports aim to provide more detailed and up to date information on HAI activities at local level than is possible to provide through the national statistics.

Understanding the Report Cards – Infection Case Numbers

Clostridium difficile infections (CDI) and Staphylococcus aureus bacteraemia (SAB) cases are presented for each hospital, broken down by month. Staphylococcus aureus bacteraemia (SAB) cases are further broken down into Meticillin Sensitive Staphylococcus aureus (MSSA) and Meticillin Resistant Staphylococcus aureus (MRSA). More information on these organisms can be found on the NHS24 website:

Clostridium difficile: http://www.nhs24.com/content/default.asp?page=s5 4&articleID=2139§ionID=1

Staphylococcus aureus: http://www.nhs24.com/content/default.asp?page=s5_4&articleID=346

MRSA: http://www.nhs24.com/content/default.asp?page=s5_4&articleID=252§ionID=1

For <u>each hospital</u> the total number of cases for each month are those which have been reported as positive from a laboratory report on samples taken <u>more than</u> 48 hours after admission. For the purposes of these reports, positive samples taken from patients <u>within</u> 48 hours of admission will be considered to be confirmation that the infection was contracted prior to hospital admission and will be shown in the "out of hospital" report card.

Targets

There are national targets associated with reductions in C.diff and SABs. More information on these can be found on the Scotland Performs website:

http://www.scotland.gov.uk/About/Performance/scotPerforms/partnerstories/NHSScotlandperformance

Understanding the Report Cards – Hand Hygiene Compliance

Hospitals carry out regular audits of how well their staff are complying with hand hygiene. Each hospital report card presents the combined percentage of hand hygiene compliance with both opportunity taken and technique used broken down by staff group.

Understanding the Report Cards – Cleaning Compliance

Hospitals strive to keep the care environment as clean as possible. This is monitored through cleaning and estates compliance audits. More information on how hospitals carry out these audits can be found on the Health Facilities Scotland website:

http://www.hfs.scot.nhs.uk/online-services/publications/hai/

Understanding the Report Cards - 'Out of Hospital Infections'

Clostridium difficile infections and Staphylococcus aureus (including MRSA) bacteraemia cases are all associated with being treated in hospitals. However, this is not the only place a patient may contract an infection. This total will also include infection from community sources such as GP surgeries and care homes and. The final Report Card report in this section covers 'Out of Hospital Infections' and reports on SAB and CDI cases reported to a Health Board which are not attributable to a hospital.

NHS BORDERS BOARD REPORT CARD

Staphylococcus aureus bacteraemia monthly case numbers

	July 2015	Aug 2015	Sep 2015	Oct 2015	Nov 2015	Dec 2015	Jan 2016	Feb 2016	Mar 2016	Apr 2016	May 2016	June 2016
MRSA	0	0	0	0	0	0	1	0	0	0	0	0
MSSA	2	2	3	2	2	4	0	1	3	3	2	3
Total SABS	2	2	3	2	2	4	1	1	3	3	2	3

Clostridium difficile infection monthly case numbers

	July 2015	Aug 2015	Sep 2015	Oct 2015	Nov 2015	Dec 2015	Jan 2016	Feb 2016	Mar 2016	Apr 2016	May 2016	June 2016
Ages 15-64	0	0	1	0	0	0	0	0	0	0	0	0
Ages 65 plus	1	2	1	1	1	2	1	0	1	1	0	1
Ages 15 plus	1	2	2	1	1	2	1	0	1	1	0	1

Hand Hygiene Monitoring Compliance (%)

	July 2015	Aug 2015	Sep 2015	Oct 2015	Nov 2015	Dec 2015	Jan 2016	Feb 2016	Mar 2016	Apr 2016	May 2016	June 2016
AHP	100	100	100	100	98	99	97	100	100	100	98	100
Ancillary	97	95	98	96	94	97	99	96	93	96	97	99
Medical	96	95	97	97	94	98	97	94	97	98	97	100
Nurse	99	99	99	100	100	97	99	99	97	99	99	100
Board Total	98	98	99	99	98	98	99	97	98	99	99	100

Cleaning Compliance (%)

	July 2015	- 3	Sep 2015	 Nov 2015	Dec 2015	Jan 2016	 Mar 2016	Apr 2016	 June 2016
Board Total				91.5					

Estates Monitoring Compliance (%)

		_	•								_	June 2016
Board Total	97.1	99.7	97.9	99.2	95.7	99.1	97.9	97.3	98.3	97.1	96.2	98.5

BORDERS GENERAL HOSPITAL REPORT CARD

Staphylococcus aureus bacteraemia monthly case numbers

	July 2015	Aug 2015	Sep 2015	Oct 2015	Nov 2015	Dec 2015	Jan 2016	Feb 2016	Mar 2016	Apr 2016	May 2016	June 2016
MRSA	0	0	0	0	0	0	0	0	0	0	0	0
MSSA	0	1	0	0	0	0	0	0	2	1	0	0
Total SABS	0	1	0	0	0	0	0	0	2	1	0	0

Clostridium difficile infection monthly case numbers

	July 2015	Aug 2015	Sep 2015	Oct 2015	Nov 2015	Dec 2015	Jan 2016	Feb 2016	Mar 2016	Apr 2016	May 2016	June 2016
Ages 15-64	0	0	0	0	0	0	0	0	0	0	0	0
Ages 65 plus	1	2	1	0	0	0	1	0	1	1	0	1
Ages 15 plus	1	2	1	0	0	0	1	0	1	1	0	1

Cleaning Compliance (%)

	July 2015	- 3	Sep 2015	 _		Feb 2016	Apr 2016	May 2016	
Board Total									

Estates Monitoring Compliance (%)

	-	_	•							•	_	June 2016
Board Total	99.4	99.8	99.7	99.2	99.3	99.6	99.7	99.5	99.7	99.5	99.3	99.8

NHS COMMUNITY HOSPITALS REPORT CARD

The community hospitals covered in this report card include:

- Haylodge Community Hospital
- Hawick Community Hospital
- Kelso Community Hospital
- Knoll Community Hospital
- Melburn Lodge

Staphylococcus aureus bacteraemia monthly case numbers

	July 2015	Aug 2015	Sep 2015	Oct 2015	Nov 2015	Dec 2015	Jan 2016	Feb 2016	Mar 2016	Apr 2016	May 2016	June 2016
	2013	2013	2013	2013	2013	2013	2010	2010	2010	2010	2010	2010
MRSA	0	0	0	0	0	0	1	0	0	0	0	0
MSSA	0	1	0	0	0	0	0	0	0	1	0	0
Total SABS	0	1	0	0	0	0	1	0	0	1	0	0

Clostridium difficile infection monthly case numbers

	July 2015	Aug 2015	Sep 2015	Oct 2015	Nov 2015	Dec 2015	Jan 2016	Feb 2016	Mar 2016	Apr 2016	May 2016	June 2016
Ages 15-64	0	0	0	0	0	0	0	0	0	0	0	0
Ages 65 plus	0	0	0	1	0	1	0	0	0	0	0	0
Ages 15 plus	0	0	0	1	0	1	0	0	0	0	0	0

NHS OUT OF HOSPITAL REPORT CARD

Staphylococcus aureus bacteraemia monthly case numbers

, ,	July 2015	Aug 2015	Sep 2015	Oct 2015	Nov 2015	Dec 2015	Jan 2016	Feb 2016	Mar 2016	Apr 2016	May 2016	June 2016
MRSA	0	0	0	0	0	0	0	0	0	0	0	0
MSSA	2	0	3	2	2	4	0	1	1	1	2	3
Total SABS	2	0	3	2	2	4	0	1	1	1	2	3

Clostridium difficile infection monthly case numbers

	July 2015	Aug 2015	Sep 2015	Oct 2015	Nov 2015	Dec 2015	Jan 2016	Feb 2016	Mar 2016	Apr 2016	May 2016	June 2016
Ages 15-64	0	0	1	0	0	0	0	0	0	0	0	0
Ages 65 plus	0	0	0	0	1	1	0	0	0	0	0	0
Ages 15 plus	0	0	1	0	1	1	0	0	0	0	0	0

Appendix A

Definitions and Supplementary Information

Staphylococcus aureus Bacteraemia (SAB)

Staphylococcus aureus is an organism which is responsible for a large number of healthcare associated infections, although it can also cause infections in people who have not had any recent contact with the healthcare system. The most common form of this is Meticillin Sensitive Staphylococcus Aureus (MSSA), but the more well known is MRSA (Meticillin Resistant Staphylococcus Aureus), which is a specific type of the organism which is resistant to certain antibiotics and is therefore more difficult to treat. More information on these organisms can be found at:

Staphylococcus aureus: http://www.nhs24.com/content/default.asp?page=s5_4&articleID=346

MRSA:http://www.nhs24.com/content/default.asp?page=s5_4&articleID=252

NHS Boards carry out surveillance of *Staphylococcus aureus* blood stream infections, known as bacteraemia. These are a serious form of infection and there is a national target to reduce them. The number of patients with MSSA and MRSA bacteraemia for the Board can be found at the end of section 1 and for each hospital in section 2. Information on the national surveillance programme for *Staphylococcus aureus* bacteraemia can be found at:

http://www.hps.scot.nhs.uk/haiic/sshaip/publicationsdetail.aspx?id=30248

Clostridium difficile infections (CDI)

Clostridium difficile is an organism which is responsible for a large number of healthcare associated infections, although it can also cause infections in people who have not had any recent contact with the healthcare system. More information can be found at:

http://www.nhs.uk/conditions/Clostridium-difficile/Pages/Introduction.aspx

NHS Boards carry out surveillance of *Clostridium difficile* infections (CDI), and there is a national target to reduce these. The number of patients with CDI for the Board can be found at the end of section 1 and for each hospital in section 2. Information on the national surveillance programme for *Clostridium difficile* infections can be found at:

http://www.hps.scot.nhs.uk/haiic/sshaip/ssdetail.aspx?id=277

Hand Hygiene

Information on national hand hygiene monitoring can be found at:

http://www.hps.scot.nhs.uk/haiic/ic/nationalhandhygienecampaign.aspx

Good hand hygiene by staff, patients and visitors is a key way to prevent the spread of infections. More information on the importance of good hand hygiene can be found at:

http://www.washyourhandsofthem.com/

Cleaning and the Healthcare Environment

Keeping the healthcare environment clean is essential to prevent the spread of infections. NHS Boards monitor the cleanliness of hospitals and there is a national target to maintain compliance with standards above 90%. The cleaning compliance score for the Board can be found at the end of section 1 and for each hospital in section 2. Information on national cleanliness compliance monitoring can be found at:

http://www.hfs.scot.nhs.uk/online-services/publications/hai/

Healthcare environment standards are also independently inspected by the Healthcare Environment Inspectorate. More details can be found at:

http://www.nhshealthquality.org/nhsqis/6710.140.1366.html